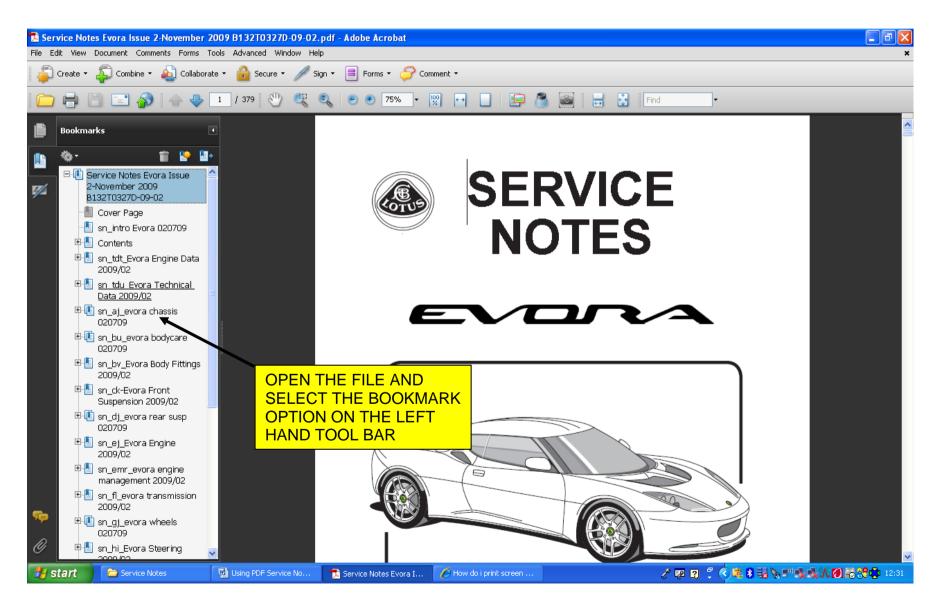
USING PDF SERVICE NOTES FILE

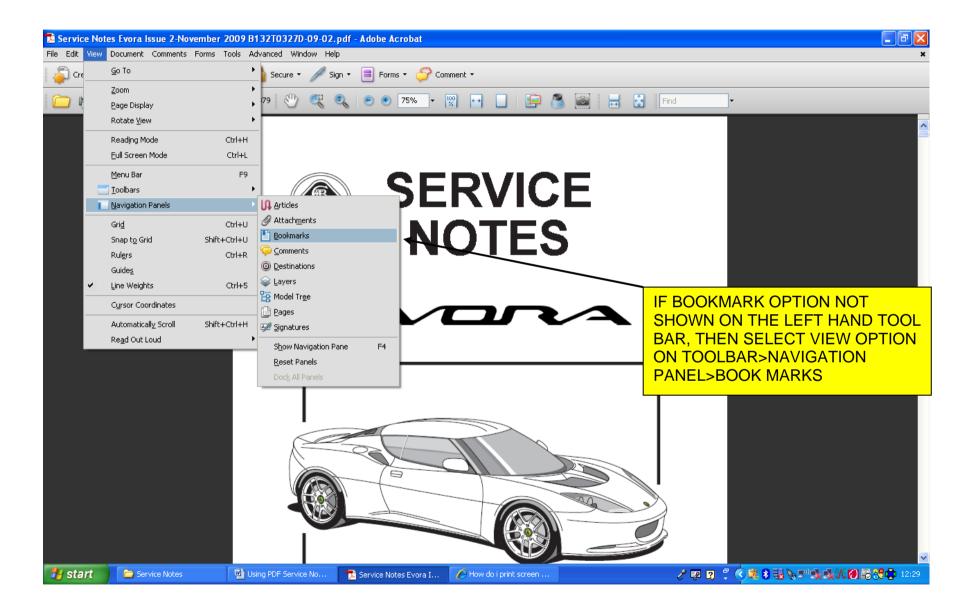
EITHER ACCESS PARTS LIST DIRECTLY FROM CD, OR SAVE TO PC (AS SHOWN BELOW)

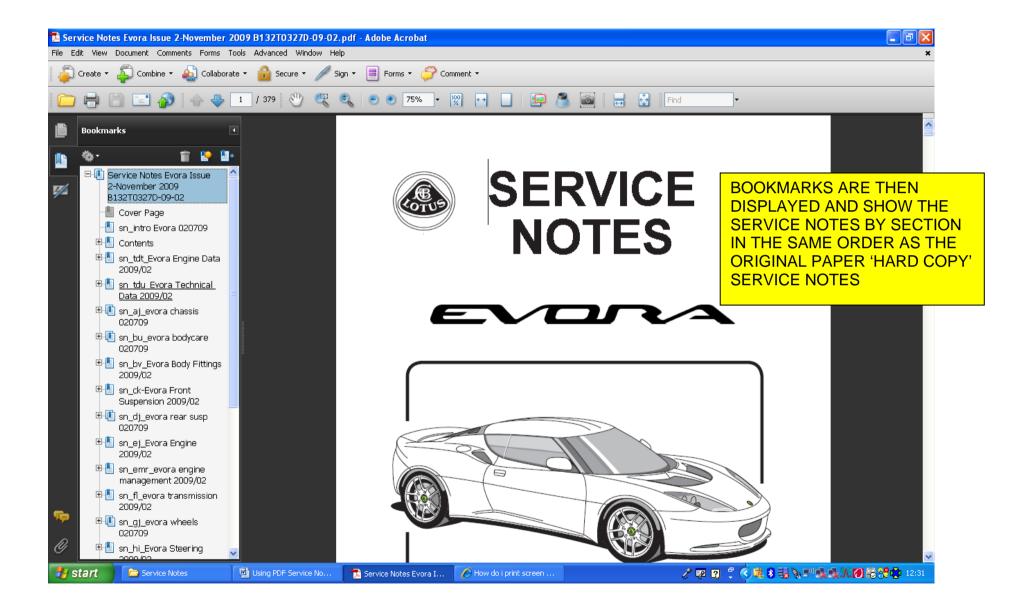
🖴 My Documents							
File Edit View Favorites Tools Help							
🕞 Back 🐨 🌍 🕆 🏂 🔎 Search 😰 Folders 🛄 -							
Address 📋 My Documents						💌 🄁 Go	
File and Folder Tasks	Name Bluetooth Exchange Folder My Music My Pictures Service Parts List Evora Issue 1-June 2		ze Type File Folder File Folder File Folder KB Adobe Acrobat Doc	Date Modified 06/07/2009 11:01 06/07/2009 11:00 14/07/2009 14:16 11/07/2009 15:02			
Type: Adobe Acrobat Document Author: 10392jh Title: Eagle intro.pmd Date Modified: 11/07/2009 15:02 Size: 2.98 MB 2.98 MB 2.98 MB 3.98 Mg Computer							
Belp and Support	Ce Document1 - Microsof	📇 My Documents 🛛 🔁 Servi	e Parts List Evo 🏾 🌈	How to do a printscre	/ 🐺 🛛 🕄 🌾 💐	J 🗞 🎇 🚺 💥 😽 🐻 🤹 14:54	

1

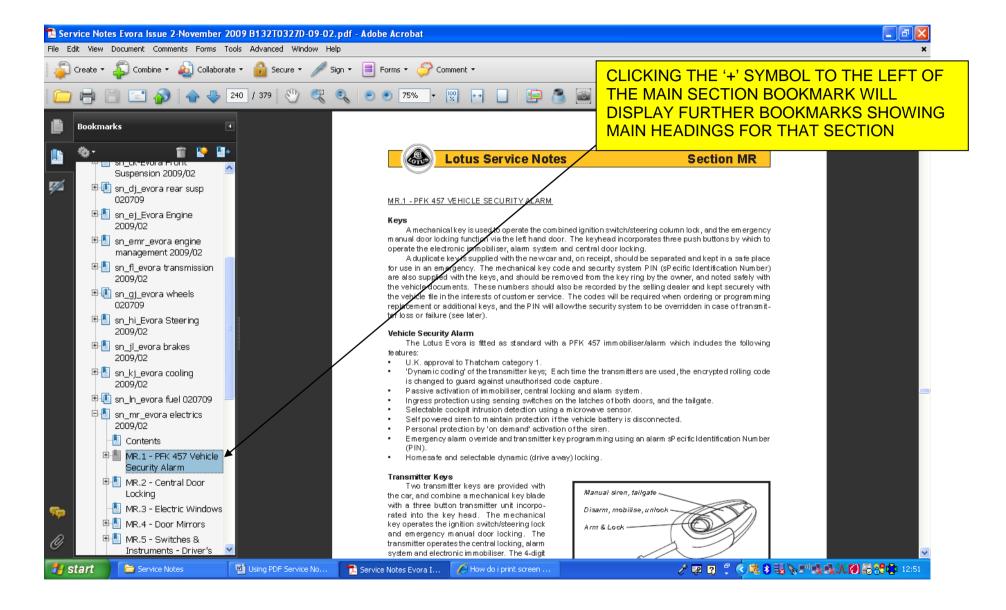
USING SERVICE NOTES FILE

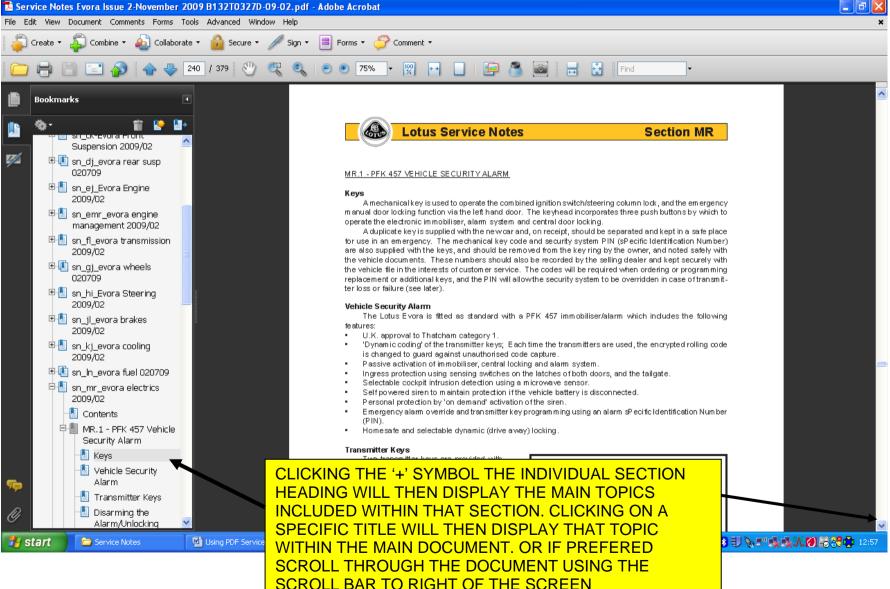




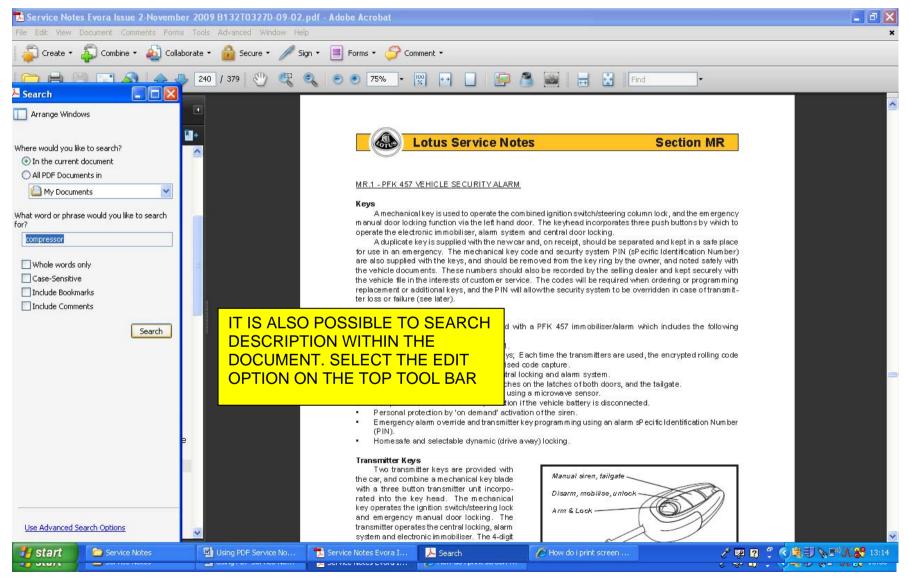


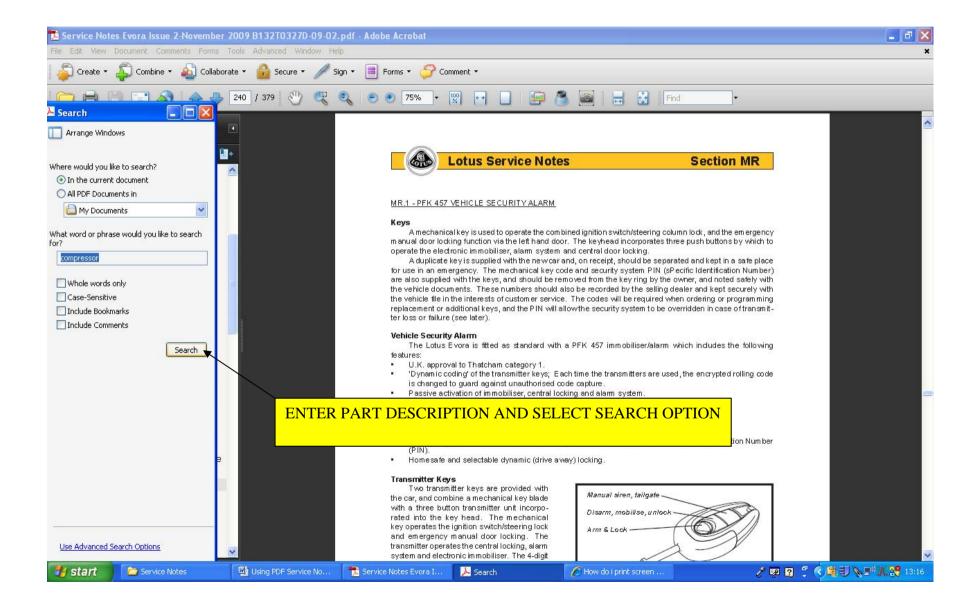
File Edit View Document Comments Forms Image: Create + Image: Combine + Image: Combi	te • 🔓 Secure • 🥖 Sign • 📄 Forms • 🏈 Comment • 239 / 379 🕙 🔍 🔍 🖲 🖲 102% • 🕎 🖬 📘 📮 🚳 📷 🛃 Find	CLICKING A BOOKMARK WILL SELECT THAT SECTIONS CONTENTS LIST AND DISPLAY IT ON THE MAIN DOCUMENT.				
Suspension 2009/02	Lotus Service Notes	Section MR				
Image: Break and the second secon						
🕀 📳 sn_ej_Evora Engine 2009/02	ELECTRICS					
nanagement 2009/02						
Image: Barbon Barbo	<u>SECTION MR</u>					
€ [] sn_gj_evora wheels 020709						
Image: Sn_hi_Evora Steering 2009/02		Sub-Section Page				
⊕ 🗄 sn_jl_evora brakes 2009/02	PFK 457 Vehicle Security Alarm	MR.1 2				
■ sn_kj_evora cooling 2009/02	Central Door Locking	MR.2 6				
🗈 🕕 sn_ln_evora fuel 020709						
⊕ B sn_mr_evora electrics 2009/02	Electric Windows	MR.3 7				
€ 🗓 sn_ok_evora maintenance 020709	Door Mirrors	MR.4 8				
⊕ 🗐 sn_pn_Evora Heater 2009/02	Switches & Instruments - Driver's Information	MR.5 10				
	Component Location & Fuse Ratings	MR.6 23				
🕫 🗈 🕕 sn_ve_evora trim 020709	Audio Equipment	MR.7 27				
sn_wf_Evora Airbags 2009/02	Battery, Battery Cables & Earthing Points	MR.8 28				
🐉 start 📄 Service Notes	💌 Using PDF Service No 🔁 Service Notes Evora I 🌈 How do i print screen	? 契 図 📍 📢 😽 😽 🖏 🔊 🖏 戦火 🗐 🍣 👯 🕸 12:45				

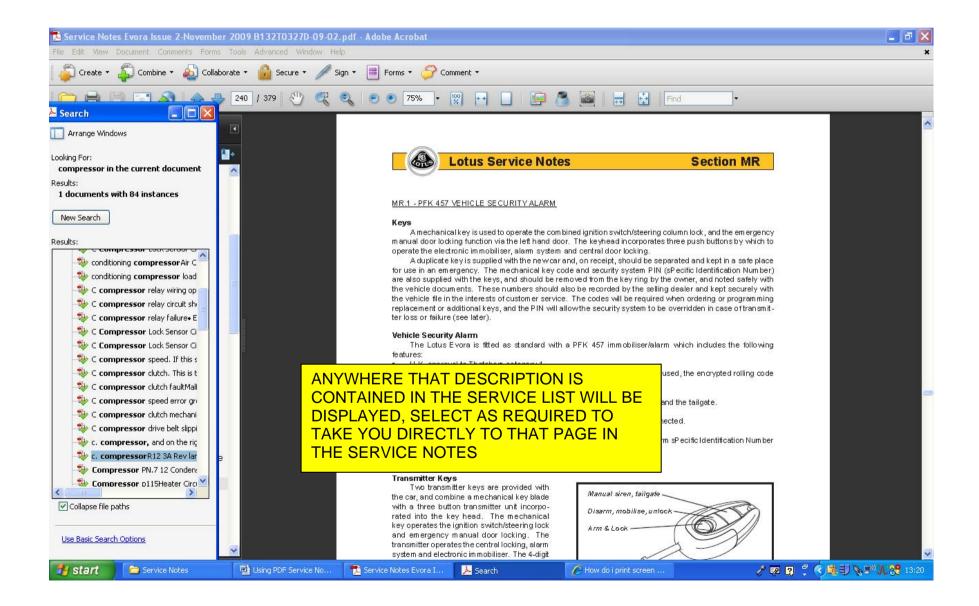




SEARCHING SERVICE NOTES BY DESCRIPTION

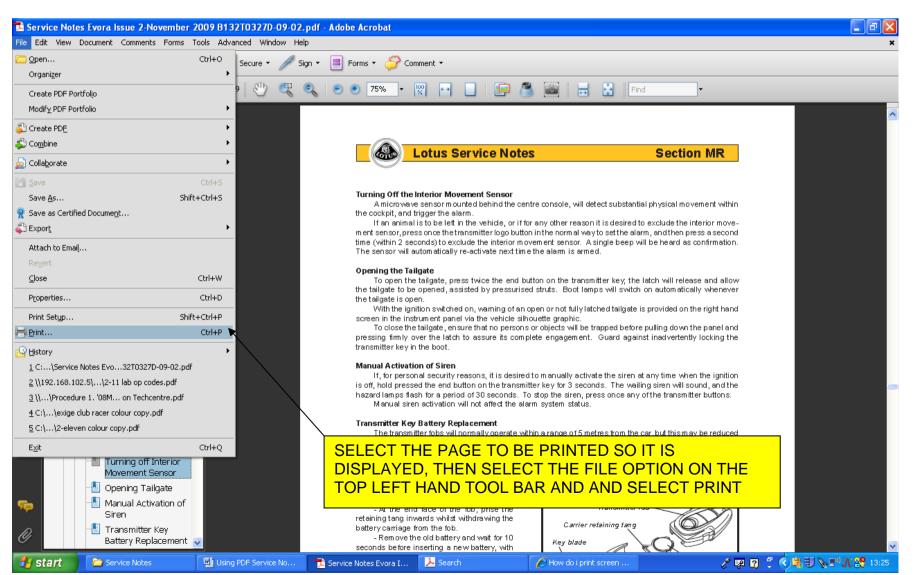






PRINTING PAGES FROM SERVICE LIST

THE PDF SERVICE NOTES FILE CAN BE PRINTED, BUT IT IS ALSO POSSIBLE TO PRINT SPECIFIC PAGES AS NECESSARY FROM THE PARTS LIST



11

PRINTING OPTIONS WILL NOW BE DISPLAYED

